Joseph's Well LEEDS Inspiring business space www.josephswell.com








Joseph's Well has undergone a transformation and offers high quality office accommodation within an exceptional building. Flexible office suites are available from 150 sq.ft. to 15,000 sq.ft. on a single floor. Together with onsite parking for over 300 cars plus additional visitor parking Joseph's Well is a truly unique environment.







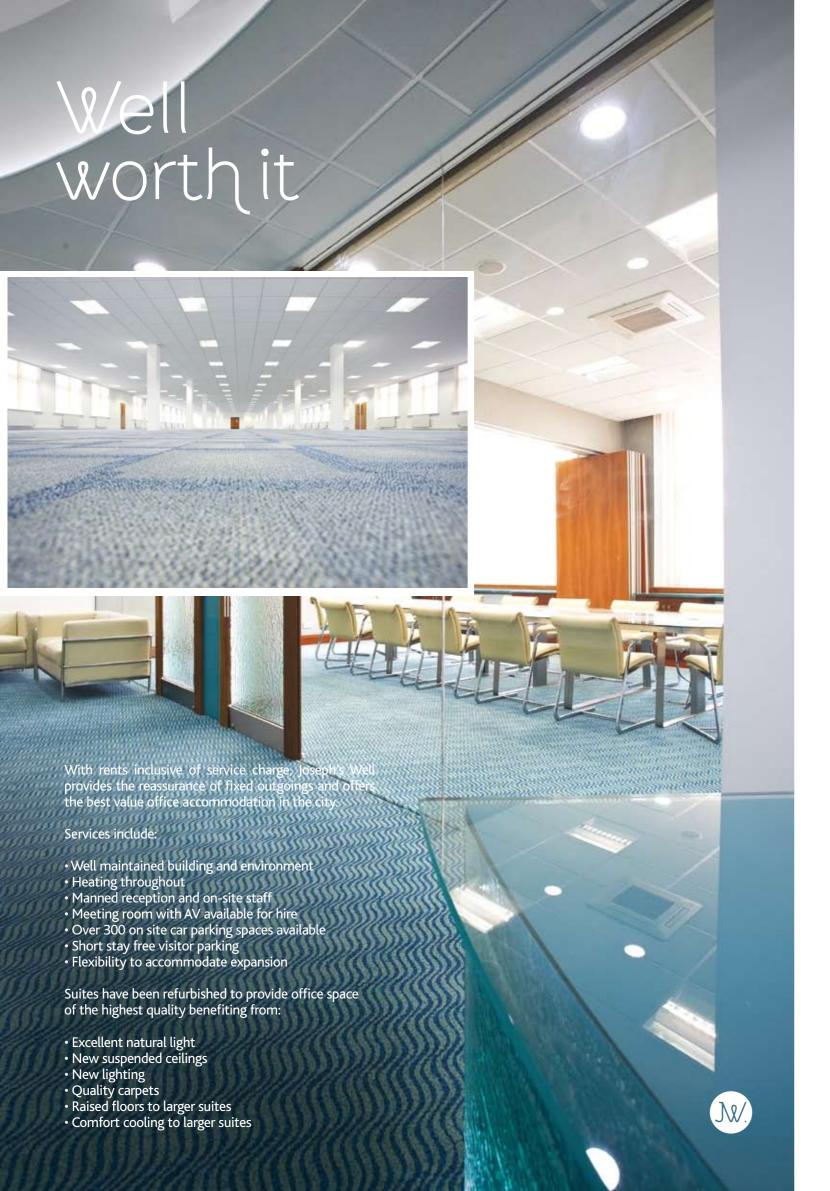


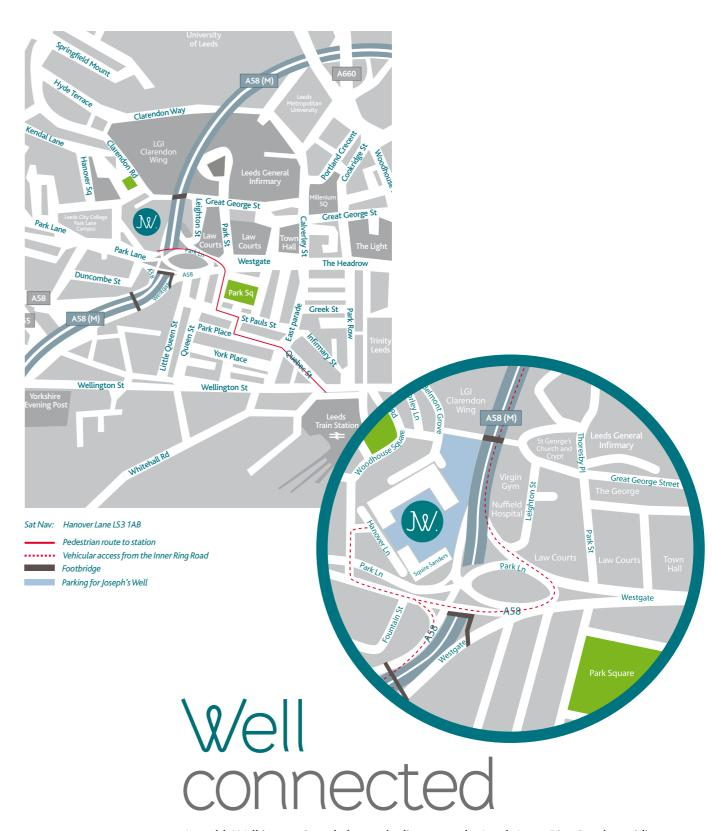
Well serviced



Joseph's Well benefits from a very accessible location, a few minutes walk from a range of café bars, sandwich shops, restaurants, gym and other amenities off Great George Street and Millennium Square. The main retail area and Leeds City train station are within a ten minute walk of Joseph's Well.







Joseph's Well is prominently located adjacent to the Leeds Inner Ring Road providing immediate access to Leeds City Centre and to the motorway network. Leeds City Station is within a 10 minute walk. A truly convenient location.

EPC: The building has been assessed and a copy of the energy performance certificate is available upon request. www.josephswell.com

For further information contact:





A Development by:

DPULLAN'S 0113 2717 221

Carter Towler and WSB gives notice that these particulars are set out as a general outline only for the guidance of intending Purchasers or Lessees, and do not constitute any part of an offer or contract. Details are given without any responsibility and any intending Purchasers, or lessees or Third Party should not rely on them as statements or representations of fact, but must satisfy themselves by inspection or otherwise as to the correctness of each of them. No person in the employment of Carter Towler and WSB has any authority to make any representation or warranty whatsoever in relation to this property.

